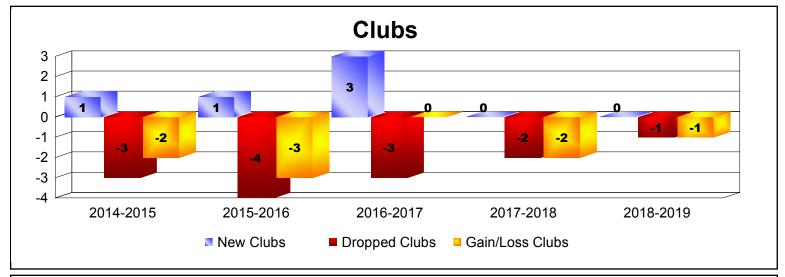
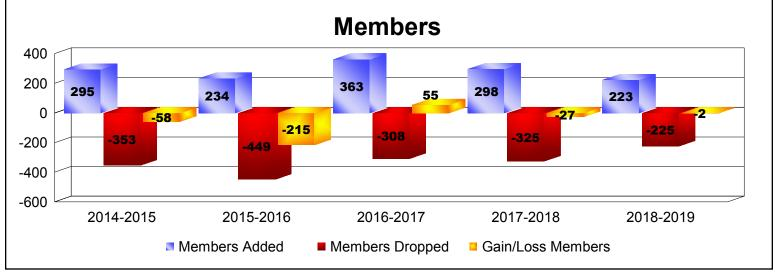
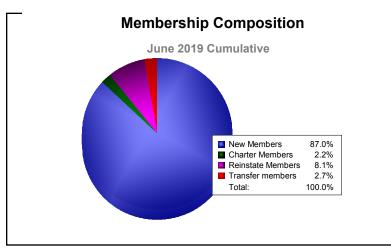
District 4 L2

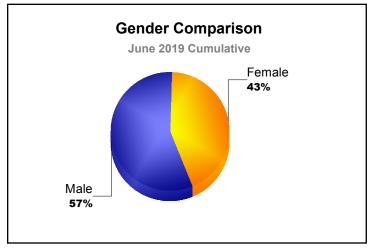
As of June 2019 Cumulative

Year	New Clubs	Dropped Clubs	Gain/ Loss Clubs	New Members	Charter Members	Reinstate Members	Transfer Members	Total Member Added	Total Members Dropped	Gain/ Loss Members
2014-2015	1	-3	-2	224	33	12	26	295	-353	-58
2015-2016	1	-4	-3	150	61	15	8	234	-449	-215
2016-2017	3	-3	0	221	79	57	6	363	-308	55
2017-2018	0	-2	-2	222	16	56	4	298	-325	-27
2018-2019	0	-1	-1	194	5	18	6	223	-225	-2
Average	1	-3	-2	202	39	32	10	283	-332	-49









MBR0065 Page 1 of 1 10/3/2019 3:06:42PM